Pleated Screens

TECHNICAL SPECIFICATIONS

PVL 39



MeshWorkz' PVL Series is the smoothest system available today that's designed specifically for large windows and doors.



Stops mosquitoes and other insects from entering.



Designed for Vertical & Horizontal Formats.



Magnetic Locking System



5 Year Replacement Warranty

50


50+ Color and Finish Options Available




Child-Safe Mesh



PVL 39 - Key Features

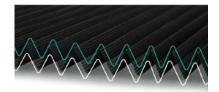


Compact Mesh Technology Our screens collapse from 9 meters to 2 inches, saving a lot of space



Large Dimensions

PVL screens go as wide as 9 meters (29.5 feet) to 4 meters (13.1 feet)



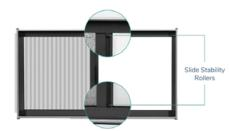
Double Coated Mesh Our soft screens can easily withstand

strong-wind pressure without losing shape.



High Tensile Strength

Our wires are 5 times stronger than common wires and don't break easily under pressure.



One-finger operation.

Our slide stability rollers helps you operate the screen from any height, with just one-finger.



PVL 39

Uno

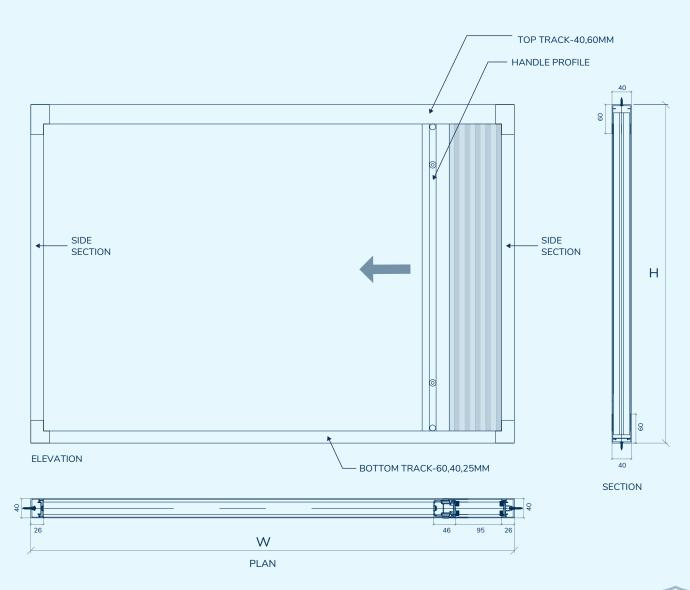
PERFECT FOR:

Casement, Doors & Windows, Sliding Windows & Doors, Sliding Folding Doors and Tilt & Turn Windows

MAXIMUM SIZE LIMIT

WITH MESH OVERLAP	WITHOUT MESH OVERLAP
WIDTH	WIDTH
3,000 mm	3,500 mm
HEIGHT	HEIGHT
4,000 mm	3,000 mm

Note: Max. Height and Width will be determined by the Height-Width Ratio



PVL 39 **Proxima**

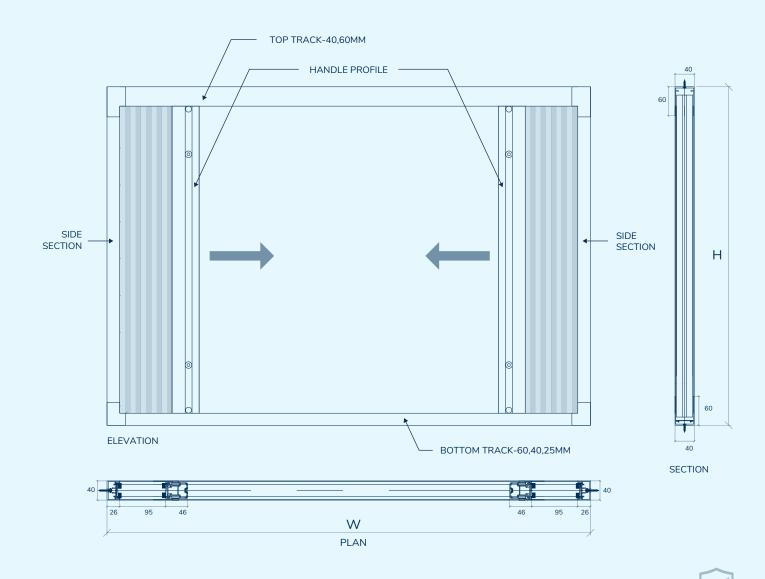
PERFECT FOR:

Sliding Windows & Doors, Sliding Folding Doors, Tilt & Turn Windows and Lift & Slide Doors

MAXIMUM SIZE LIMIT

WITH MESH OVERLAP	WITHOUT MESH OVERLAP
WIDTH	WIDTH
6,000 mm	8,000 mm
HEIGHT	HEIGHT
4,000 mm	3,000 mm

Note: Max. Height and Width will be determined by the Height-Width Ratio



PVL 39 Centra

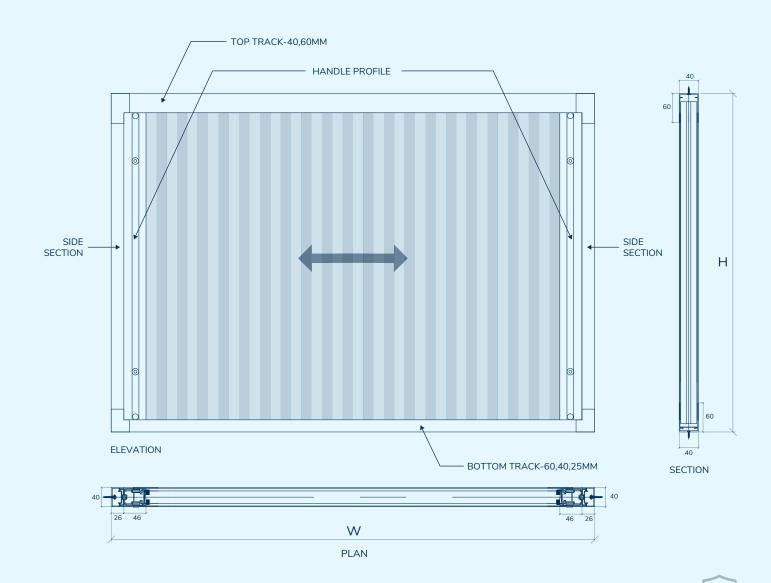
PERFECT FOR:

Sliding Windows & Doors

MAXIMUM SIZE LIMIT

WITH MESH OVERLAP	WITHOUT MESH OVERLAP
WIDTH	WIDTH
3,000 mm	3,500 mm
HEIGHT	HEIGHT
4,000 mm	3,000 mm

Note: Max. Height and Width will be determined by the Height-Width Ratio



PVL 39 **Double Centra**

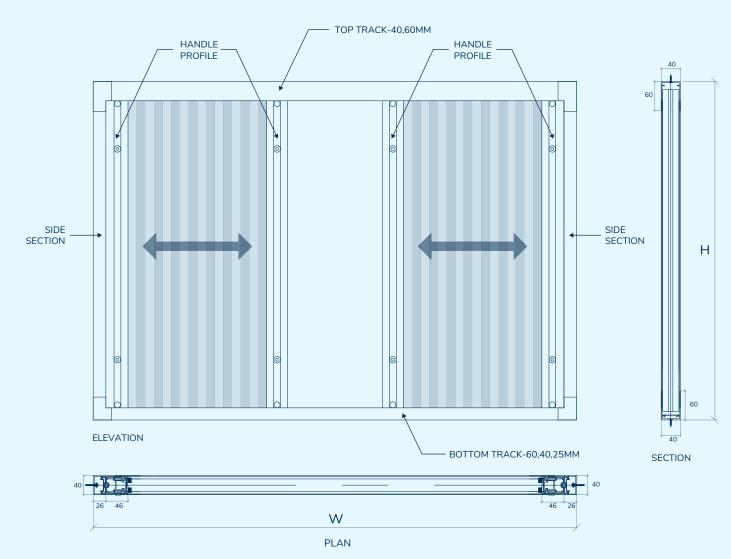
PERFECT FOR:

Wide Sliding Windows & Doors

MAXIMUM SIZE LIMIT

WITH MESH OVERLAP	WITHOUT MESH OVERLAP
WIDTH	WIDTH
6,000 mm	8,000 mm
HEIGHT	HEIGHT
4,000 mm	3,000 mm

Note: Max. Height and Width will be determined by the Height-Width Ratio



PVL 39

Corner

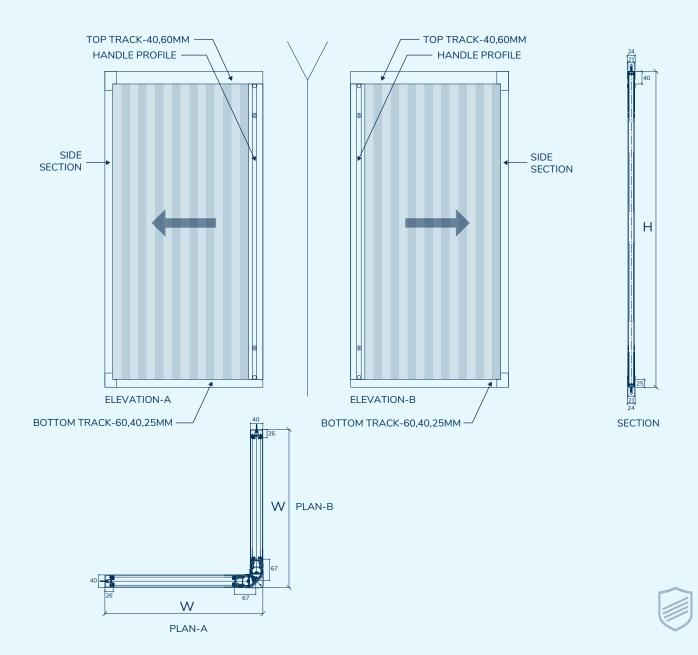
PERFECT FOR:

Terraces & balconies

MAXIMUM SIZE LIMIT

WITH MESH OVERLAP	WITHOUT MESH OVERLAP
WIDTH	WIDTH
3,000 mm	3,500 mm
HEIGHT	HEIGHT
4,000 mm	3,000 mm

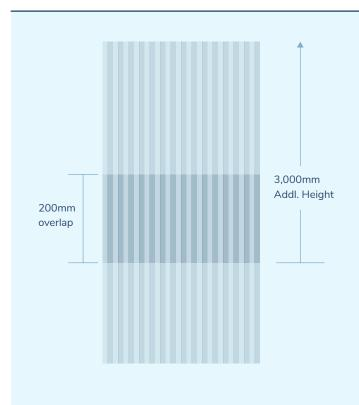
Note: Max. Height and Width will be determined by the Height-Width Ratio



Frame Colors & Finishes



PVL 39 Mesh Overlap



* The colors shown are most preferred by our clients. However, you can choose any RAL color of your liking, and we shall get it made for you.

Please write to **info@meshworkz.com** (India) or **sales@meshworkz.ae** (UAE) for details.

Wood

 $\ensuremath{\mathbb{C}}$ All installation site images are copyright of MeshWorkz $\ensuremath{\mathbb{R}}$











MeshWorkz.com / MeshWorkz.ae

INDIA: Kelegent Metaplast India Pvt. Ltd., Industrial Shed #7, Survey #24/2,
Jadhavrao Industrial Estate, Nanded City, Sinhagad Road, Pune - 411041.
info@meshworkz.com | +91 78880 27448

UAE: Global Window Metal Mesh Factory LLC, Street #22,
Shed #5, Industrial Area 15, Near Al Marai Depo, Maliha Road, Sharjah, UAE.
sales@meshworkz.ae | +971 6533 4459